

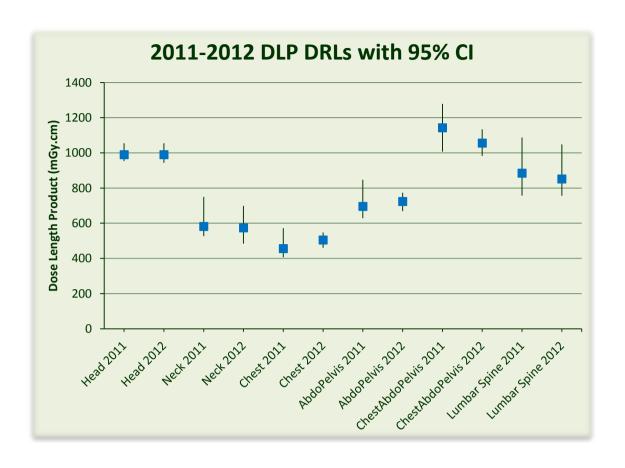
NDRL Newsletter 2013 No. 1

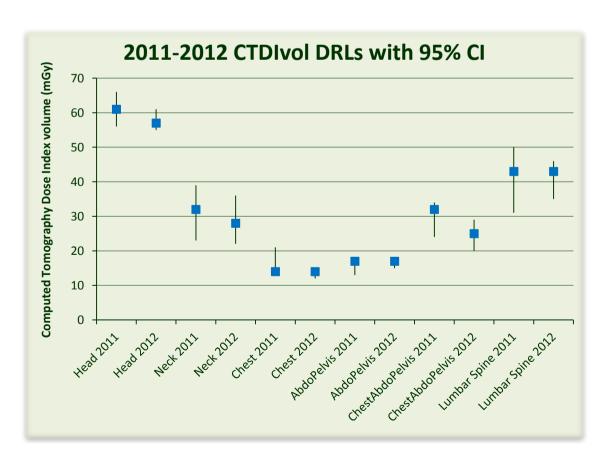
Dear survey participants!

Welcome to the inaugural NDRL Newsletter. This publication is intended to keep survey participants informed of survey updates, data submission updates and news.

What's happened so far...

- The survey opened August 2011
- 255 compliant surveys were submitted during 2011 (a compliant survey is one with data from at least 10 patients) and from this data the first Australian National DRLs for adult MDCT were established!
- A publication describing the 2011 data collected in greater detail
 Hayton A, Wallace A, Marks P, Edmonds K, Tingey D, Johnston P (2013), 'Australian diagnostic reference
 levels for multi detector computed tomography', Aus Phys Eng Sci Med, Vol. 36, No.1, p: 19-26.
 [URL:http://rd.springer.com/article/10.1007%2Fs13246-013-0180-6]
- Data from the RANZCR Quality Use of Diagnostic Imaging study was used to calculate and establish paediatric DRLs.
- 553 compliant surveys were submitted during 2012 (showing similar results to those obtained from 2011 data, see graphs on following page).
- Surveys are slowly trickling for the 2013 collection period.





What's new?

For those of you that have started surveys this year you will already have noticed the addition of Patient Age and Patient Gender columns to the data entry table. We realize these additions mean a little more data collection per patient but the added scope for data analysis will be worth beneficial.

Also two updates that have been made this week are -

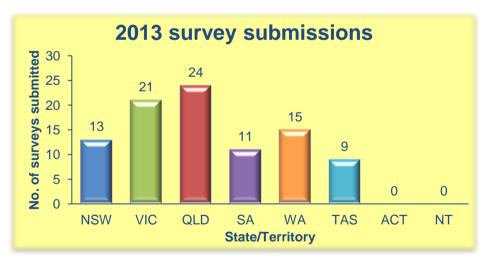
• The addition of the Iterative Reconstruction field to the scan settings on the data entry page. This field is a yes or no radio button.



 That reports for paediatric surveys will now make comparisons to the Australian paediatric DRLs rather than the Australian adult DRLs as they have done previously.

2013 data submission so far...

As of April 29th 2013 there was a total of 93 surveys submitted, the following graph shows the distribution by state/territory of these surveys.



And remember: any surveys started this year have until Dec 31st 3013 to be completed!

Regards,

The NDRLD Team ARPANSA

Current Australian National DRLs

Australian Adult (15+ yrs) MDCT DRLs			
Protocol	DLP (mGy.cm)	CTDI _{vol} (mGy)	
Head	1000	60	
Neck	600	30	
Chest	450	15	
AbdoPelvis	700	15	
ChestAbdoPelvis	1200	30	
Lumbar Spine	900	40	

Australian Child (5-14 yrs) MDCT DRLs			
Protocol	DLP (mGy.cm)	CTDI _{vol} (mGy)	
Head	600	35	
Chest	110	5	
AbdoPelvis	390	10	

Australian Baby (0-4 yrs) MDCT DRLs			
Protocol	DLP (mGy.cm)	CTDI _{vol} (mGy)	
Head	470	30	
Chest	60	2	
AbdoPelvis	170	7	

Contact us:

Diagnostic Imaging and Nuclear Medicine Section

Australian Radiation Protection and Nuclear Safety Agency

Free call: 1800 033 972

Email: ndrld@arpansa.gov.au